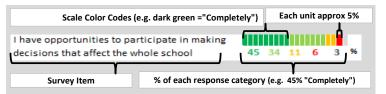
PERSPECTIVES - MATH & SCI HS

MY VOICE, MY SCHOOL Parent/Guardian Survey 2017 Report

HOW TO READ THIS REPORT



MEASURE SCORES

- Scores are calculated by aggregating the response items in that measure, giving more weight to those reponse items that are harder to agree with.
- Because schools are compared to other schools in the district, performance may be labeled "weak" despite having a majority of positive responses to individual items.

SCORE SCALE 80-100 VERY STRONG 60-79 STRONG 40-59 NEUTRAL 20-39 WEAK

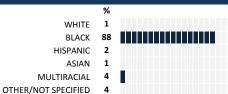
0-19 VERY WEAK

RESPONSE RATE

My School's Response Rate 50%

- Results not reported for schools with a response rate less than 30%.
- Response rate estimated by dividing the school's April 2016 enrollment by total number of children parents report having at the school.

SURVEYED PARENT RACE



SCHOOL RECOMMENDATION

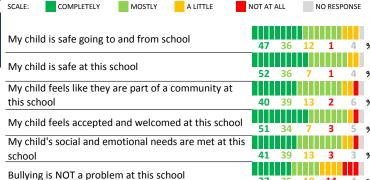
How likely are parents to recommend this school, on a scale of 1 to 10?

My School's Average Score

7.8

SCHOOL SAFETY

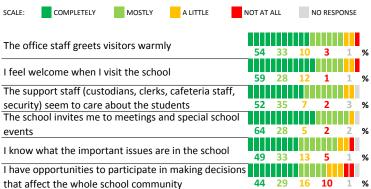
How much do you agree with the following statements about your child's school?



SCHOOL COMMUNITY

My School's Score	56	NEUTRAL
-------------------	----	---------

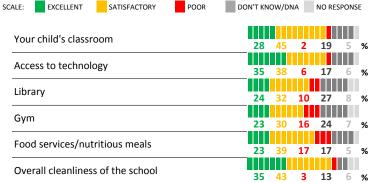
How much do you agree with the following statements about your child's $\$ school?





My School's Score	31	WEAK
-------------------	----	------

How would you rate the quality of the following facilities at your school?



PARENT-TEACHER PARTNERSHIP

How much do you agree with the following statements	s abou	ıt yol	ur chil	d's		
teacher?						
SCALE: COMPLETELY MOSTLY A LITTLE	NOT AT	NOT AT ALL NO RESPONSE				
						1
The teacher(s) respects me		30	5	1	1	%
The teacher(s) does his or her best to help my child			ПÌП			
learn	63	30	5	1	1	%
The teacher(s) always has my child's best interest in				T T	T .	/0
	FO	24				%
mind	20	34	0		-	%
I am comfortable sharing my concerns with this						
teacher(s)	64	26	8	1	1	%
NAL child and loans a lot from this top ob or/s)						
My child can learn a lot from this teacher(s)	55	36	6	2	2	%
My child will be more successful as an adult because					П	
of this teacher(s)	46	40	10	3	2	%
The teacher(s) let me know what they are working				m		
on in class	40	33	17	Q	1	%
The teacher(s) contacts me personally to discuss my					T in	/°
	47				щ	
child (strengths, weaknesses)	4/	27	13	12	<u> </u>	%
The teacher(s) provides suggestions for how to						
support my child in school	44	29	16	10	1	%

ADDITIONAL ITEMS

How much do you agree with the following statements?

	SCALE: CO	OMPLETELY	MOSTLY	A LITTLE	NOT A	ΓALL	NO RES	PONSE	E
,									
I'm happy with my child's summer learning									
opportunities.				38	33 1	l6 6	7	%	
	I feel like grading practices in this school are fair								
,	Treerince gra	eer like grading practices in this school are fail				41	9 4	3	%
	The children	at this school	respect the	school staff				ш	
,	THE CHILD ET	at this school	respect the s	scriour starr	31	46 1	l 3 4	4	%
	School ID - 400	0066	Network -	Charter					

